

X07

Tiltrotator 5-7 tonnes

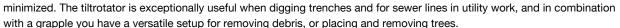


A tiltrotator optimized for compact excavators between 5 and 7 tonnes

Steelwrist small tiltrotators are developed with a focus on flexibility, building height and low weight, that is so important for compact excavators. With a steel cast structure, the weight can be reduced, while strength is maximized.

Take on a variety of tasks with a tiltrotator on your compact excavator

Compact excavators are often used in different construction projects like landscaping, material handling, stump removal or light demolition. With the tiltrotator you increase the ability to reach tight spaces, and save time and reduce wear on both machine and surroundings as the need for machine movements at the worksite is



A compact excavator with a tiltrotator is a good choice for construction work at busy and confined sites in the city, with workers and citizens on the move nearby. The tiltrotator brings more manoeuvrability in a sensitive area, while delivering excellent earthmoving capacities and efficiency for the excavator. A Direct Fit configuration is often chosen for compact excavators, where the tiltrotator is permanently mounted to the dipper arm.

Steelwrist quick couplers and tiltrotators follow the symmetrical standard (S-standard), the fastest growing coupler type internationally. The attachment coupler on the tiltrotator has Front Pin Hook (FPH) or Front Pin Lock (FPL), depending on coupler size, for safe work tool changes. The tiltrotator is delivered with a control system that fits your excavator regardless if you need a two or four hose solution.

Control system

Steelwrist supply two types of tiltrotator control systems. Quantum is an advanced control system where ergonomics, easy installation and fuel efficiency, remote support and automatic tool recognition are important parts of the system. The four hose proportional machine control is the more basic system.

Gripper cassette (option)

Equip the tiltrotator with a gripper cassette with a finger gripper that will make your excavator even more flexible, handling objects with precision. The gripper cassette can be retrofitted.

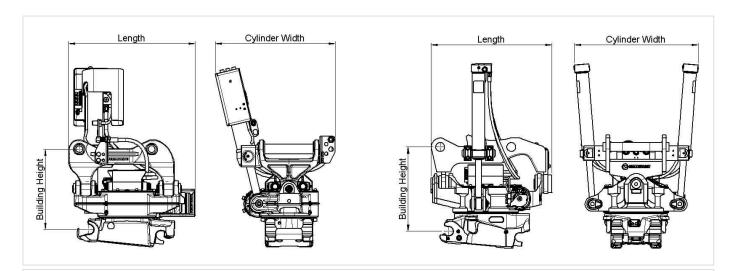
Central lubrication (option)

Our tiltrotators can be equipped directly from factory with central lubrication that fits all central lubrication systems on the market.

The X07 tiltrotator is also available with Verachtert (CW) or Lehnhoff (HS) coupler interface. For Verachtert (CW) the tiltrotator always has a Direct fit configuration.

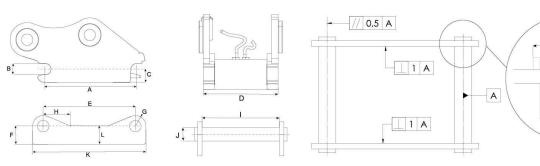


Machine Interface	S40	S45	S 50	DF	DF	DF
Tiltrotator Quick Coupler	S40	S 45	S 50	S40	S 45	\$ 50
Machine weight [lb]	11000-15400	11000-15400	11000-15400	11000-15400	11000-15400	11000-15400
Max Breakout torque [kNm]	65	65	65	65	65	65
Weight from [lb]	330	330	330	330	330	330
Building height [inch]	14.57	14.57	14.57	15.75	15.75	15.75
Length [inch]	22.64	22.64	22.64	25	25	25
Cylinder width [inch]	16.42	16.42	16.42	22.60	22.60	22.60
Max tilt angle [degrees]	±45	±45	±45	±45	±45	±45
Max width dipper arm [inch]	-	-	-	9.45	9.45	9.45
Pin diameter [inch]	-	-	-	1.77-2.17	1.77-2.17	1.77-2.17
Pin distance [cc- measure] [inch]	-	-	-	8.66-12.20	8.66-12.20	8.66-12.20
Pin distance [cc- measure] [mm]	-	-	-	220-310	220-310	220-310
Tilt Torque [kNm]	13,8	13,8	13,8	13,8	13,8	13,8
Rotational Torque [kNm]	5,2	5,2	5,2	5,2	5,2	5,2
Hydraulic AUX with gripper	1	1	1	1	1	1
Hydraulic AUX without gripper	1	1	1	1	1	1
Lifting hook [lb]	_	_	_	4400	4400	4400
Oil Flow [gallons/ min]	11	11	11	11	11	11
Max pressure [bar]	210	210	210	210	210	210
Max Pressure Separate AUX [bar]	350	350	350	350	350	350
Safety solution	FPH	FPL	FPL	FPH	FPL	FPL



S-Standard

Symmetrical Quick Couplers for Excavators (S-standard)



Difficialoris and tolerance table		Dimensions	and	to	lerar	nce	tak	ole	e
-----------------------------------	--	------------	-----	----	-------	-----	-----	-----	---

Measure- ments (mm)	S30 /150	S30 /180	\$40	S40 /240	S45	S50	S60	S70	S80	S90 /620	S90 /750	S100	S120
A	199,8	229,8	299,8	299,8	429,8	429,8	479,8	599,8	669,8	749,8	749,8	899,8	924,8
-Tolerance	±0,2	±0,2	± 0,2	± 0,2	± 0,2	± 0,2	± 0,2	± 0,2	± 0,2	± 0,2	± 0,2	± 0,2	± 0,2
B	30	30	40	40	45	50	60	70	80	90	90	100	120
-Tolerance	H9	H9	H9	H9	H9	H9	H9	H9	H9	H9	H9	H9	H9
С	Max	Max	Max	Max	Max	Max	Max	Max	Max	Max	Max	Max	Max
	40	45	50	50	65	65	80	100	115	125	125	150	200
D	148	178	198	238	288	268	338	448	588	618	748	748	868
-Tolerance	± 1	± 1	±1	± 1	± 1	± 1	± 1	± 1	± 1	± 1	± 1	± 1	± 1
E	200,5	230,5	300,5	300,5	430,5	430,5	480,5	600,5	670,5	750,5	750,5	900,5	925,5
-Tolerance	± 0,5	±0,5	± 0,5	± 0,5	± 0,5	± 0,5	± 0,5	± 0,5	± 0,5	± 0,5	± 0,5	± 0,5	± 0,5
F	Min	Min	Min	Min	Min	Min	Min	Min	Min	Min	Min	Min	Min
	45	50	55	55	70	70	85	115	135	155	155	175	240
G	Max	Max	Max	Max	Max	Max	Max	Max	Max	Max	Max	Max	Max
	30	30	40	40	45	45	60	75	90	110	110	125	145
н	Max	Max	Max	Max	Max	Max	Max	Max	Max	Max	Max	Max	Max
	85	85	100	100	125	125	150	250	250	250	250	250	250
l	152	182	202	242	292	272	342	452	592	622	752	752	872
-Tolerance	± 1	± 1	±1	± 1	± 1	± 1	± 1	± 1	± 1	± 1	± 1	± 1	± 1
J	30	30	40	40	45	50	60	70	80	90	90	100	120
-Tolerance	fB	f8	f8	f8	f8	f8	f8	f8	f8	f8	f8	f8	f8
К	Max	Max	Max	Max	Max	Max	Max	Max	Max	Max	Max	Max	Max
	260	290	380	380	520	520	600	740	830	1000	1000	1150	1250
L	Max	Max	Max	Max	Max	Max	Max	Max	Max	Max	Max	Max	Max
	45	50	55	55	70	70	85	115	135	200	200	250	300
М	Max	Max	Max	Max	Max	Max	Max	Max	Max	Max	Max	Max	Max
	62	62	72	72	77	77	92	102	122	132	132	142	162
N	Max	Max	Max	Max	Max	Max	Max	Max	Max	Max	Max	Max	Max
	25	25	28	28	30	30	35	40	55	70	70	75	80

Load table

Quick Coupler Size	Width (mm)	Shaft c-c (mm)	Shaft diameter (mm)	Minimum Positive Torque (kNm)	Minimum Negative Torque (kNm)	Max recommended machine weight (ton)	
S30/150	150	200	30	28	20	2	
S30/180	180	230	30	28	20	2	
S40	200	300	40	35	23	6	
S40/240	240	300	40	40	26	7	
S45 290 S50 270 S60 340		430	45	65	42	11 11 18	
		430	50	65	42		
		480	60	150	75		
S70	450	600	70	300	195	30	
S80	590	670	80	600	390	40	
S90/620	620	750	90	1000	650	70	
S90/750 750		750	90	1000	650	70	
S100 750		900	100	1200	775	85	
S120	925	870	120	1600	1000	100	